

# A Comparative Study on Hysteresis Current Control Strategy for Shunt Active Filter Based Systems

Himanshu Xavier<sup>1</sup>, Asst. Prof. Shobhna Jain<sup>2</sup>, Prof. Seema Saxena<sup>3</sup>

<sup>1</sup>M.Tech. Scholar, <sup>2</sup>Guide, <sup>3</sup>HOD

Department of Electrical Engineering, UIT RGPV, Bhopal

<sup>1</sup>himanshuxavier@gmail.com, <sup>2</sup>shobhnajain29bho@gmail.com, <sup>3</sup>seema9saxena@gmail.com

Abstract - Generally, every APF system consists of three parts: the power converter, the passive components and the control scheme. A significant amount of research has been devoted to this project in the design of H-bridge two-leg power inverter to reduce the system cost and volumetric size. Based on these facts, this chapter presents a novel four-switch two- leg VSI topology for three-phase APF system. The most important characteristic of the new topology is to reduce the number of switches with enhance harmonic mitigation capability and provides full reactive power compensation as compared to the conventional APF topologies. Detail step by step design procedure, control scheme and mathematical modeling of both the filters (APF and PFs model) verify its feasibility, particularly for the grid-connected applications.

Keywords-Shunt active power filter (SAPF), active filter, HCC, Control Strategy.

# I. INTRODUCTION

Active power filters (APFs) are presented and examined. It comprises of an active exchanging device and latent vitality stockpiling devices, for example, inductors and capacitors to give predominant pay qualities, for example, and current sounds, voltages compensation to utilities, and current awkwardness pay to shoppers. Besides, it gives moderation to reactive power, unbiased present, changing line impedance, and variety in recurrence and destruction for voltage indent, sudden voltage bending, stifling voltage glimmer. Power quality has turned into a noteworthy research point in power dispersion frameworks because of a huge increment of symphonious contamination caused by expansion of nonlinear loads, for example, diode rectifiers, exchanging power provided and different sorts of line associated power converters and so forth. The shunt APF is perceived as a financially savvy answer for consonant pay in low and medium power frameworks. It made out of a PWM voltage source inverter, with a huge dc interface capacitor, and associated with the line by methods for an inductor.

Now a day the majority of the loads are nonlinear because of utilization of power electronic gadgets like

semiconductor devices utilized as a part of rectifiers and inverters, exchanging power supply and other power electronic converters and so on... To overcome above issues shunt APF is perceived as practical answer for repaying sounds in low and medium power applications.

# Control Strategy

Control strategy is to eliminate second symphonious at the DC connect voltage of the APF under an unequal load condition. As from above examination, the key negative grouping segment is the purpose behind the generation of high music in the line present and also DC side of the APF. The essential Negative succession segment of APF has been decreased to drop the sounds in the framework. With a specific end goal to understand this goal, we need to keep up quadrature segment of key positive grouping reference current, which is the output of PI controller of voltage control circle, and both the direct and quadrature segment of principal negative succession reference current must be zero.

This is the reason for a PR control strategy for the APF. The new control technique piece graph for the APF framework is appeared in Fig 3.4. It is having two control circles in the general framework. External circle is the voltage control circle, which directs the DC interface voltage of the APF to the reference esteem. The internal circle incorporates the key current controller and high consonant controller. In the event of ordinary positive grouping control technique and DC interface voltage control strategy PI controller is utilized as a part of crucial current controller and PR controller is utilized as a part of high symphonious current controller.

# Hysteresis Current control (HCC)

Hysteresis current controller infers the exchanging signs of the inverter power switches in a way that decreases the present error. The switches are controlled nonconcurrently to incline the current through the inductor here and there with the goal that it takes after the reference. The current increase and down between two cutoff points is delineated in Figure 2.2. At the point when the current through the inductor surpasses the upper hysteresis restrain, a negative voltage is connected by the inverter to the inductor. This makes the current through the inductor diminish. Once the current achieves the lower hysteresis constrain, a positive voltage is connected by the inverter through the inductor and this makes the present increment and the cycle rehashes. The present controllers of the three stages are intended to work autonomously. They decide the changing signs to the individual period of the inverter.

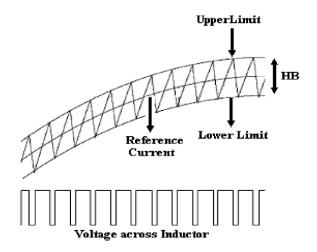


Fig.1.1 hysteresis current control operation waveform

Single-band hysteresis current control technique is one of the basic current control strategies where the genuine current is compelled to take after its reference current. In fact, this technique restrains the real current between two limits similarly dislodged from the reference. It doesn't let the genuine current to leave the band between the limits by turning the switches ON and OFF. The present error is acquired by subtracting the real current from the reference current. Next, it is sent to the hysteresis square to wind up limited between the said limits, in this way the mistake can be controlled between wanted esteems. At that point, the output of the hysteresis piece is connected for killing the switches ON and OFF.

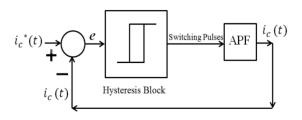


Fig.1.2 Basic Topology of Hysteresis levels.

Note that distinctive topologies for the APF can be connected and the control rationale will be diverse for

every topology also. For example, three-stage APFs are accessible with six, eight, twelve, twenty four and forty eight switches, however the connected control rationale are altogether different.

#### II. SHUNT ACTIVE POWER FILTER

UPS, variable speed drives, power converters goes under the non-direct loads due to their non-linearity they draw symphonious streams from the source. The shunt APF is associated in parallel with the non-linear load to distinguish the harmonics and infuse the remunerating streams into the framework. Shunt APF comprises of a DC interface static power converter and a vitality stockpiling component goes about as present source to deliver the remunerating streams. The repaying streams comprises of negative symphonious ebbs and flows and might be reactive current segment contingent upon the compensation. Shunt active filters are utilized for both consonant and reactive power compensation.

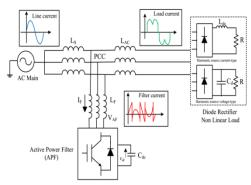


Fig.2.1 Basic compensation principle of the SAPF.

The compensation rule for the shunt APF is that the VSI is controlled to infuse the compensation streams into the framework. The control depends on the reference streams ascertained by control systems executed. This is finished by assessing the sounds and the shunt APF goes about as a present source infusing music of same extent yet stage moved by 180. The filter is worked such that the source supplies just the central current and the filter supplies the consonant streams to the framework.

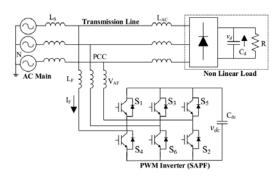


Fig.2.2 The connection Diagram of 3-phase 3 switch SAPF.





#### Three Phase Active power filter

The power circuit of the ordinary shunt active power filter (SAPF) is portrayed in Figure 2.7 (a). The SAPF is associated through the coupling inductor at the purpose of basic coupling (PCC) in the shunt position with the power conveyance framework. This topology is made out of a six-switch three-leg full-connect VSI with a DC-interface capacitor and coupling inductors. The composed air

conditioning join inductors are executed to shape the information current and repay the present sounds. For consonant compensation in a three-stage framework, the SAPF produces the remunerating current by joining all the single-phase symphonious parts and principal reactive segments of the heap streams. The filtering compensation is performed by infusing the remunerating current in stage with the utility voltage at the PCC into the power dispersion framework.

# III. RELATED WORK

SR. NO.	Title	Author	Year	Approach
1	Three-level hysteresis current control strategy for three-phase four-switch shunt active filters	S. Biricik and H. Komurcugil	2016	In this study, a three-level hysteresis current- control (HCC) strategy is proposed for three- phase four-switch shunt active power filters.
2	Comparison of different control strategy of conventional and digital controller for active power line conditioner (APLC) for harmonic compensation	S. K. Ram and B. B. Das	2013	This paper presents about a three-phase four- wire active power filter for power line conditioning to improve power quality in the distribution network and implementation of a digitally controlled APF.
3	Variable parameter pulse width modulation-based current tracking technology applied to four-switch three-phase shunt active power filter	X. Tan, Q. Li, H. Wang, L. Cao and S. Han	2013	A novel configuration is proposed with a y/y step-up transformer adding to AC side of the four-switch three-phase (FSTP) active power filter (APF),
4	Simulation of three-phase four- wire shunt active power filter using novel switching technique	H. Golwala and R. Chudamani	2010	This paper presents a novel switching technique for three phase four wire shunt active power filter.
5	Three-Level Inverter-Based Shunt Active Power Filter in Three- Phase Three-Wire and Four-Wire Systems	O. Vodyakho and C. C. Mi,	2009	This paper presents a direct current-space- vector control of an active power filter (APF) based on a three-level neutral-point-clamped (NPC) voltage-source inverter.
6	A new soft-switched three-phase four-wire shunt active power filter,	M. Pakdel,	2008	This paper presents a new soft switched topology for losses reduction in a three-phase four-wire shunt active power filter (SAPF).
7	Three-dimensional pulse-width modulation technique in three- level power inverters for three- phase four-wired system,	Man-Chung Wong, Zheng-Yi Zhao, Ying-Duo Han and Liang-Bing Zhao	2001	Shunt-connected trilevel power inverter in three-phase four-wired system as an active filter or individual current supply (peak-load supply) is studied by a novel technique: three-dimensional (3-D) voltage vectors pulse width modulation (PWM).

S. Biricik and H. Komurcugil [1] In this investigation, a three-level hysteresis current-control (HCC) strategy is proposed for three-stage four-switch shunt active power filters. The four-switch topology which uses four exchanging gadgets together with two arrangement associated capacitors can lessen the cost, exchanging misfortunes and enhance the unwavering quality of framework. In this topology, when the present control of stages A and B is accomplished effectively, the present control of stage C which is associated with the midpoint of the arrangement associated capacitors is accomplished naturally. The present control is accomplished by utilizing a three-level HCC strategy. A vital outcome of utilizing this control strategy is that it empowers access to the zero level of the information voltage of active filter with the

goal that an exchanging device is just exchanged when the present error is negative, while it stays off when the present error is sure. Besides, the awkwardness in the capacitor voltages is dispensed with by including a criticism term (the distinction in the capacitor voltages duplicated by a reasonable pick up) to the present control. The proposed control strategy offers a lessened exchanging recurrence, misfortunes and cost. The consistent state and dynamic execution of the proposed control strategy is confirmed through reenactments and test considers.

S. K. Ram and B. B. Das[2] Different electronic circuits, for example, inverters, choppers, cyclo-converters, SMPS utilized by mechanical and household objects are non-direct in nature, which makes the heap current to be



twisted, causing bothersome impacts like heating, hardware harms, EMI related issues in power framework. The active power filter (APF) is the best answer for dispensing with the music caused by the non-direct loads. This paper introduces around a three-stage four-wire active power filter for power line molding to enhance power quality in the conveyance system and execution of a carefully controlled APF. The active power filter is executed with PWM based current controlled voltage source inverter (VSI). The exchanging signals for APF are produced through proposed three-level hysteresis current controller (HCC). The shunt APF framework is displayed and examined under various unequal non-straight load conditions utilizing MATLAB program. The Controller Configuration utilizing Equipment Depiction Dialect (VHDL or VERILOG) ends up free of process innovation. Synchronous Reference Frame (SRF) is utilized for age of reference current. Both PI current calculation and HCC are composed in VHDL code and executed utilizing FPGA stage.

X. Tan, Q. Li, H. Wang, L. Cao and S. Han[3] A novel arrangement is proposed with a y/y venture up transformer adding to air conditioning side of the four-switch threephase (FSTP) active power filter (APF), in order to enhance the usage of DC voltage and further extend the voltage scope of FSTP APF. To enhance the present following execution of the FSTP inverter, a Variable Parameter Pulse Width Modulation (VPPWM) approach is displayed. In the proposed VPPWM technique, the triangular wave isn't settled however determined by mix of reference current error signals. A heartbeat width coefficient T is additionally received in VPPWM together with the parameter k, in order to make the APF current following width customizable and the resultant over-high switch recurrence issue is adequately traded off. The rule and usage of the VPPWM approach are explained in detail, and the legitimacy is exhibited by reproduction considers. The reenactment comes about are contrasted and that of the corresponding fundamental control triangular wave correlation approach and the present hysteresis following methodology, which demonstrates that the VPPWM strategy indicates prevalent execution accordingly speed and exactness to alternate ones.

H. Golwala and R. Chudamani,[4] The control circuit of the active power filter utilized for power quality change has a few essential useful pieces, out of which the reference current generator and the exchanging pulse generator are considered as most vital squares. This paper displays a novel exchanging system for three stage four wire shunt active power filter. The exchanging beats are determined by utilizing the three dimensional space vector adjustment method with invalid vector killed. The

exchanging algorithm introduced here disentangles the exchanging strategy. The attention is on the execution of a pulse width modulation plan with less number of switch substitutions per period and most extreme DC transport voltage use. A computerized controller is utilized to give miscreant current control. The blend of the advanced controller and the regulation plan gives the four leg active power filter the ability to autonomously track reference current waveforms in three stages. This four leg active power filter can be utilized for consonant compensation, reactive power compensation, and load adjusting and nonpartisan current compensation. Recreation comes about are given to demonstrate the legitimacy of the proposed exchanging control strategy.

O. Vodyakho and C. C. Mi [5] This paper displays an immediate current-space-vector control of an active power filter (APF) in view of a three-level nonpartisan pointclipped (NPC) voltage-source inverter. The proposed strategy in a roundabout way creates the compensation current reference by utilizing an identical conductance of the basic segment utilizing APF's dc-interface voltage control. The proposed control can specifically pick consonant current parts by constant quick Fourier change to create the compensation current. The compensation current is spoken to in a pivoting coordinate framework with picked changing states from an exchanging table executed in a field-programmable door exhibit. What's more, a three-stage four-wire APF in view of a three-level nonpartisan point-clasped inverter is likewise exhibited. The proposed APF takes out music in every one of the three stages and the unbiased current. A three-stage threewire NPC inverter framework can be utilized as a threestage four-wire framework since the split dc capacitors give a nonpartisan association. To manage and adjust the split dc-capacitor voltages, another control technique utilizing a sign cubical hysteresis controller is proposed. The qualities of the APF framework with a LCL-swell filter are examined and contrasted with customary current control methodologies with assess the natural preferences. The reenactment and exploratory outcomes approved the achievability of the proposed APF.

M. Pakdel, [6] This paper shows another delicate exchanged topology for misfortunes decrease in a three-stage four-wire shunt active power filter (SAPF). The delicate exchanging procedure not just offers a lessening in exchanging misfortune and warm necessity, yet in addition permits the likelihood of high recurrence and snubberless activity. Enhanced circuit execution and productivity and in addition decrease of EMI outflow can be accomplished. The thunderous dc connect inverter with low voltage stretch is utilized for power converter of a three-stage four-wire shunt active power filter. It is expected that the active



power filter is associated with a heap that can be lopsided and may likewise draw consonant streams. The p-q hypothesis is utilized for controlling the SAPF. The proposed topology and activity rule of the control strategy is talked about in detail, at last the possibility of such a plan is shown through reproduction thinks about.

Man-Chung Wong, Zheng-Yi Zhao, Ying-Duo Han and Liang-Bing Zhao [7] Shunt-associated trilevel power inverter in three-stage four-wired framework as an active filter or individual current supply (crest stack supply) is examined by a novel procedure: three-dimensional (3-D) voltage vectors pulse width modulation (PWM). In past decades, all the investigation for PWM is constrained to the two-dimensional (2-D) area,  $\alpha$  and  $\beta$  outlines, in a three-stage three-wired framework. In any case, in down to earth activity, there are numerous three-stage four-wired frameworks in dissemination destinations. The summed up investigation of 3-D two-level and three-level inverters is accomplished in this paper in order to play out the fundamental hypothesis of 3-D multilevel space vector exchanging PWM procedure. The sign cubical hysteresis control strategy is proposed and contemplated with reenactment brings about 3-D perspective. The 3-D PWM method in three-level inverters is proficient.

# IV. PROBLEM IDENTIFICATION

The productivity of the majority of the hardware in the power framework relies upon the power factor, voltage waveform and current waveform. Yet, the non-direct loads by their task infuse sounds into the framework. With a specific end goal to decrease the music in the source current and keep up the voltage level at the PCC there is a need to utilize a remunerating device. Latent filters were utilized before for this reason, yet to conquer their disadvantages active filters were intended to give variable compensation. The shunt APF is utilized to alleviate the present sounds in the framework. In this work two distinctive control techniques are utilized for control of the inverter in shunt APF are done.

#### V. CONCLUSION

This study is to design a novel SAPF circuit in light of decreased switch include inverter setup request to guarantee improved and predominant execution in the reactive power compensation, symphonious alleviation, and great power quality for the matrix associated applications. The advancement in the power enterprises expands the quantity of both straight and nonlinear loads in each framework. In the non-direct loads conditions, numerous strong states exchanging converters draw reactive power and current music from the AC framework. These non-straight loads create sounds, which produces

unsettling influence and straightforwardly affect each hardware, power framework and administrations. The shunt active power filter (SAPF) topologies for consonant compensation utilize various high-power rating segments and are along these lines disadvantageous. Consequently the necessity to have frameworks with least Total Harmonic Distortion (least THD) constrained researchers and architects to present uninvolved and active power filters (APFs) as an answer of this issue and they are as yet upgrading both detached and active power filters (APFs) however much as could reasonably be expected.

#### REFERENCES

- [1]. S. Biricik and H. Komurcugil, "Three-level hysteresis current control strategy for three-phase four-switch shunt active filters," in IET Power Electronics, vol. 9, no. 8, pp. 1732-1740, 6 29 2016.
- [2]. S. K. Ram and B. B. Das, "Comparison of different control strategy of conventional and digital controller for active power line conditioner (APLC) for harmonic compensation," 2013 12th International Conference on Environment and Electrical Engineering, Wroclaw, 2013, pp. 209-214.
- [3]. X. Tan, Q. Li, H. Wang, L. Cao and S. Han, "Variable parameter pulse width modulation-based current tracking technology applied to four-switch three-phase shunt active power filter," in IET Power Electronics, vol. 6, no. 3, pp. 543-553, March 2013.
- [4]. H. Golwala and R. Chudamani, "Simulation of three-phase four-wire shunt active power filter using novel switching technique," 2010 Joint International Conference on Power Electronics, Drives and Energy Systems & 2010 Power India, New Delhi, 2010, pp. 1-7.
- [5]. O. Vodyakho and C. C. Mi, "Three-Level Inverter-Based Shunt Active Power Filter in Three-Phase Three-Wire and Four-Wire Systems," in IEEE Transactions on Power Electronics, vol. 24, no. 5, pp. 1350-1363, May 2009.
- [6]. M. Pakdel, "A new soft-switched three-phase four-wire shunt active power filter," 2008 IEEE Vehicle Power and Propulsion Conference, Harbin, 2008, pp. 1-7.
- [7]. Man-Chung Wong, Zheng-Yi Zhao, Ying-Duo Han and Liang-Bing Zhao, "Three-dimensional pulse-width modulation technique in three-level power inverters for three-phase four-wired system," in IEEE Transactions on Power Electronics, vol. 16, no. 3, pp. 418-427, May 2001.